



Elite Fence Products was established in 1980 and is family owned and operated. Elite manufactures aluminum fencing and gate products utilizing only the highest quality materials available. The management and sales staff is comprised of individuals that are highly experienced in all aspects of the fence installation and manufacturing industry.


Elite's entire product line features a powder coated finish that is applied in their manufacturing facility in Harrison Twp., Michigan. This powder coated finish is classified as "Super Durable" by the powder coating industry and is available in six standard colors. Its application is environmentally friendly and certified to meet and exceed Industry Standard AAMA 2004-05. Custom colors can be created to match your outdoor décor or architecture.

Elite's goal is to offer a superior product with unsurpassed customer service and reliability. All aluminum fencing and gate systems carry a limited-lifetime warranty, backed by a manufacturing company that is located in Harrison Twp., Michigan and bound to the standards the people of the United States expect and demand. Elite continues to design and engineer unique fencing products that are built to last. These fencing systems offer a solution to your project needs by enhancing the appearance of your property while protecting it at the same time. When you choose Elite Fence Products, your fencing project will be completed on time with high quality material.

If you have any further questions, please call or visit www.elitefence.com.



RESIDENTIAL GRADE









EFF-20 w/Optional Circles



EFF-20



WWW.ELITEFENCE.COM



ACCENT YOUR LANDSCAPING





+ Super Durable Polyester powder coat finish
*In certified testing, this finish has been proven to meet
or exceed AAMA 2604-05 specifications.








FS-55 EFF-20 EFS-



+ Available i	n six sensational colors:
Black	
White	
Quaker Bronze	
Walnut Brown	
Beige	
Hartford Green	







EFF-20 w/1 5/8" Spacing



LifeGard



WWW.ELITEFENCE.COM









Custom & Estate Gates









EFS-10 Estate Gate w/Optional Tri's and Circles



EFS-10 Estate Gate w/Optional Gold Quads



WWW.ELITEFENCE.COM



PROTECTION & PRIVACY





EFS-10 Estate Gate w/Optional Quads & Circles



EFF-25 Curve Top Gate w/Optional Tri's



EFS-10 Estate Gate w/Custom SS, Circles & Quads

GATES CAN BE CUSTOMIZED TO MATCH ANY DÈCOR AND FIT ANY OPENING



COMMERCIAL GRADE










EFS-55 EFF-20 EFS-10 w/Optional Quads & Circles



WWW.ELITEFENCE.COM



SECURITY FOR YOUR ASSETS







EFF-20 LifeGard



LifeGard

+ Available in	i five sensational colors:
Black	
White	
Quaker Bronze	
Beige	
Hartford Green	



INDUSTRIAL GRADE









EFF-20 EFS-10



WWW.ELITEFENCE.COM



Exclusive Cantilever Gate Design









EFF-20 ZipTrack™



Frame Only w/Barbed Wire ZipTrack™

- Gates available to secure any opening
- Tubular diagonal bracing, so no truss rods or cables to break or adjust
- 5-Year limited warranty



Custom Accents & Accessories



Ball Cap



Quad Finial



Tri-Finial



Fleur-De-Lis



Circles



Butterfly Scrolls



WWW.ELITEFENCE.COM





A VARIETY OF FENCE INSTALLATION
AND MOUNTING OPTIONS ARE AVAILABLE.
CUSTOM COLORS ARE AVAILABLE
ON ALL FENCES, GATES AND ACCESSORIES.






	Residential	Commercial	Industrial	Heavy Industrial
Post	2" x 2" x .060 Wall*	2" x 2" x .060 Wall*	2-1/2" x 2-1/2" x .100 Wall	2-1/2" x 2-1/2" x .100 Wall
	2" x 2" x .080 Wall	2" x 2" x .080 Wall	3" x 3" x .125** Wall	3" x 3" x .125 Wall**
	2" x 2" x .125 Wall	2" x 2" x .125 Wall	4" x 4" x .125/.250 Wall	4" x 4" x .125/.250 Wall
	2-1/2" x 2-1/2" x .100 Wall	2-1/2" x 2-1/2" x .100 Wall	6" x 6" x .125/.250 Wall	6" x 6" x .125/.250 Wall
Horizontal Rails	1-1/8" x 1"	1-1/8" x 1-3/4"	1-5/8" x 1-5/8"	1-5/8" x 1-5/8"
Enclosed Bottom	N/A	N/A	N/A	Yes
Side Walls	.082	.082	.100	.100
Top Walls	.062	.062	.070	.070
Pickets	5/8" x 5/8" x .050 Wall	3/4" x 3/4" x .050 Wall	1" x 1" x .062 Wall	1" x 1" x .062 Wall
Picket Spacing	3-13/16" or 1-5/8"	3-31/32" or 1 5/8"	4" or 1-1/2"	4" or 1-1/2"
Heights	3, 3 1/2, 4, 4 1/2, 5, & 6 Feet	3, 3 1/2, 4, 4 1/2, 5, & 6 Feet	3, 3 1/2, 4, 5, 6, 7, 8 & 10 Feet	3, 3 1/2, 4, 5, 6, 7, 8 & 10 Feet
Colors	All Colors	All Colors except Walnut Brown	All Colors	Black, Quaker Bronze

Screws: 410 Stainless Steel corrosion resistant. The heads are coated with zinc and yellow chromate, then painted to match the color of the fence. **Panels:** Fully assembled 6 feet in length plus or minus one inch.

Colors Available: Black, Quaker Bronze, White, Walnut Brown, Beige & Hartford Green. Custom colors available upon request.

^{**}Not available in Walnut Brown



Manufactured by:

Elite Fence Products, Inc. 25551 Joy Blvd.
Harrison Twp., MI 48045
Phone (586) 468-4448
Toll-Free 1-800-783-1331
Fax (586) 468-4884
www.elitefence.com

Distributed by:

^{*}Not available in Walnut Brown, Beige or Hartford Green